
9M 2019 Results for Rocket Internet & Selected Companies

26 November 2019



Disclaimer

This document is being presented solely for informational purposes and should not be treated as giving investment advice. It is not intended to be (and should not be used as) the sole basis of any analysis or other evaluation. All and any evaluations or assessments stated herein represent our personal opinions. We advise you that some of the information is based on statements by third persons, and that no representation or warranty, expressed or implied, is made as to, and no reliance should be placed on, the fairness, accuracy, completeness or correctness of this information or opinions contained herein.

This presentation contains certain forward-looking statements relating to the business, financial performance and results of Rocket Internet SE, its subsidiaries and its participations (collectively, "Rocket") and/or the industry in which Rocket operates. Forward-looking statements concern future circumstances and results and other statements that are not historical facts, sometimes identified by the words "believes", "expects", "predicts", "intends", "projects", "plans", "estimates", "aims", "foresees", "anticipates", "targets" and similar expressions. The forward-looking statements contained in this presentation, including assumptions, opinions and views of Rocket or cited from third party sources, are solely opinions and forecasts which are uncertain and subject to risks. Actual events may differ significantly from any anticipated development due to a number of factors, including without limitation, changes in general economic conditions, in particular economic conditions in the markets in which Rocket operates, changes affecting interest rate levels, changes in competition levels, changes in laws and regulations, environmental damages, the potential impact of legal proceedings and actions and Rocket's ability to achieve operational synergies from acquisitions. Rocket does not guarantee that the assumptions underlying the forward-looking statements in this presentation are free from errors nor does it accept any responsibility for the future accuracy of the opinions expressed in this presentation or any obligation to update the statements in this presentation nor any further discussions of Rocket with any of the recipients thereof shall, under any circumstances, create any implication that there has been no change in the affairs of Rocket since such date. Consequently, Rocket does not undertake any obligation to review, update or confirm recipients' expectations or estimates or to release publicly any revisions to any forward-looking statements to reflect events that occur or circumstances that arise in rela

Neither Rocket Internet SE nor any other person shall assume any liability whatsoever (in negligence or otherwise) for any loss howsoever arising from any use of this presentation or the statements contained herein as to unverified third person statements, any statements of future expectations and other forward-looking statements, or the fairness, accuracy, completeness or correctness of statements contained herein, or otherwise arising in connection with this presentation.

Economic ownership figures included in this presentation include, where applicable, economic interests held through entities over which Rocket Internet has no control.

ROCKET INTERNET

Agenda

Topic

9M 2019 Results for Selected Companies

9M 2019 Results for Rocket Internet SE

Summary Remarks

Rocket Internet's Selected Companies



Note(s)

home24: 2.8m shares

Global Fashion Group: 38.9m shares

⁽¹⁾ Percentages indicate Rocket Internet's total economic ownership held directly, and, where applicable, indirectly through entities over which it may have no control. Rocket Internet economically holds the following number of shares in the below companies as of November 8, 2019:

Jumia: 17.9m ordinary shares, equivalent to 8.9m ADS

Continued Topline Growth



Source: GFG Q3 2019 results presentation, Jumia Q3 2019 results presentation.

Note(s): Rocket Internet does not have control over the network companies shown above.

(1) Revenue growth; for Jumia: GMV growth.

Adj. EBITDA Margins Overall Continue to Improve at Selected Companies



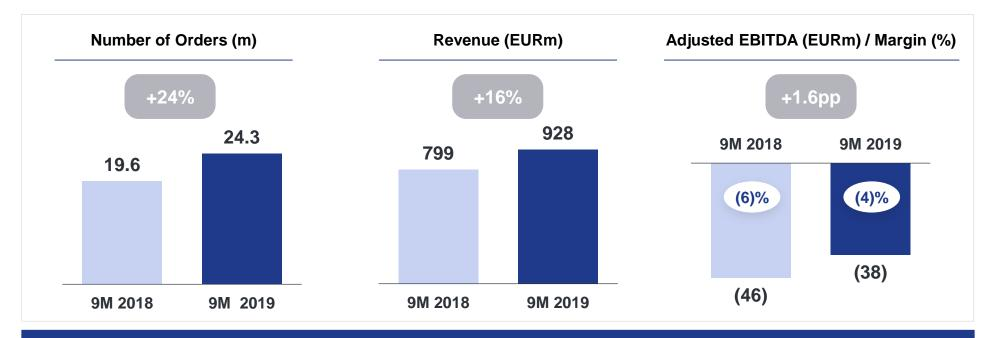
Source: GFG Q3 2019 results presentation, Jumia Q3 2019 results presentation.

Note(s): Rocket Internet does not have control over the network companies shown above.

(1) For Jumia: EBITDA as a percentage of GMV.

GFG Delivers Strong 9M 2019 with Continued Order Growth and Profitability Improvement



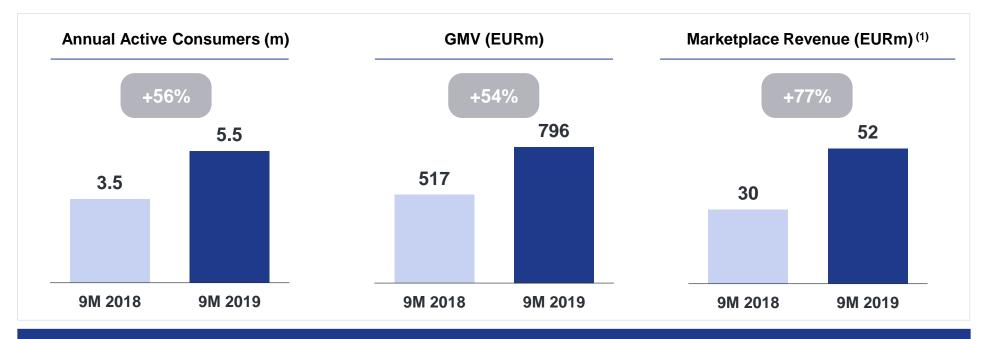


Company Highlights

- Revenue reached EUR 928 million in the first 9 months of 2019, showing 16% YoY growth, as the company continues to evolve its assortment strategy with the launch of new brands and the introduction of new categories and brand collaborations
- Profitability improved to Adj. EBITDA margin of 4% in 9M 2019 driven primarily by improved gross margin
- In Q3 2019, the CIS region was a strong growth contributor with NMV reaching EUR 150 million (+31% Q3 2019 over Q3 2018) and gross margin improving by 9.9 percentage points to 42% in Q3 2019

Jumia Continues to Deliver on its Strategy in 9M 2019



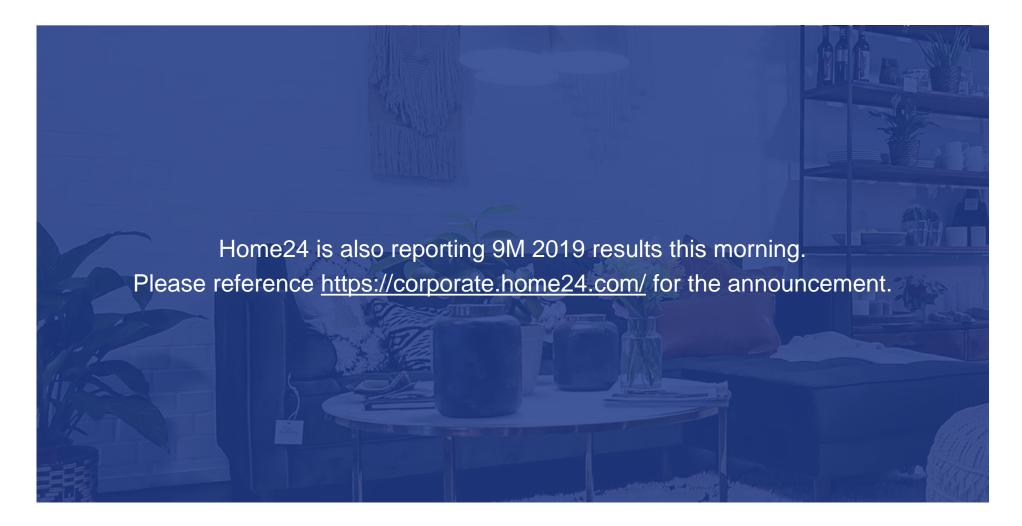


Company Highlights

- In the first 9 months of 2019, Jumia continued to grow the usage and relevance of its platform for consumers and sellers, with total revenue reaching EUR 111.1 million a 28% increase over 9M 2018
- GMV increased by 54% compared to the first 9 months of 2018, on the back of sustained volume growth on the platform
- Marketplace revenue increased by 77% compared to 9M 2018 with revenue from the sale of ad solutions to sellers and advertisers being the biggest driver with a growth of 125% compared to the previous year's period

home24 9M Results on November 26, 2019






New Incubations



Other Private Companies



Total Cost¹ (as of Sep 30, 2019)

c. EUR 0.4bn²

Total Fair Value³ (as of Sep 30, 2019)

c. EUR 1.2bn²

Valuations are subject to significant limitations and should not be read as an indication for the price that third parties would be willing to pay in a future financing round, a potential trade sale or a potential initial public offering

Source: Unaudited management information.

company, which is why our economic interest is subject to continuous changes.

- Note(s):
- (1) Acquisition costs according to applicable local GAAP (e.g. HGB, Lux-GAAP) as per September 30, 2019.
 (2) Includes investment costs incurred and fair value attributable to Rocket Internet directly and indirectly through entities over which Rocket Internet has no control, where applicable.
- (3) Fair value as per September 30, 2019. Fair value is only an indication that is subject to certain assumptions. The fair value may change significantly over time and should not be read as a guarantee of the proceeds we may receive in the event of an exit from a network company. The actual proceeds we may receive in the event of an exit from and/or partial disposal of a network company can be significantly different. In an event such as a sale and/or partial disposal of a network company to a third party or an IPO, we may receive no proceeds or only a share in the proceeds that is significantly lower than the current fair value. In most of our private companies or stakeholders or other stakeholders have or will have the right to request shares to be issued to them at a value lower than fair market value or even at nominal value. By way of example, instances in which sharesholders may get further shares could be in addition to financing rounds or IPOs at a lower valuation than previous financing rounds, i.e. downrounds, in which case certain shareholders may even be allocated a multiple of their respective original investment as preferred return, the breach of warranties given by the relevant company to other investors in connection with their investment, the conversion of shareholder loans or the contribution by employees or other parties of their shares or interests in subsidiaries of the relevant company. In general, we are often not in the position to block the issuance of further shares in the relevant company.

Agenda

Topic

9M 2019 Results for Selected Companies

9M 2019 Results for Rocket Internet SE

Summary Remarks

9M 2019 Results Rocket Internet SE – Consolidated IFRS Income Statement

EURm	9M 2018	9M 2019
Revenue	32.4	47.8
Other operating income	1.9	5.4
Result from deconsolidation of subsidiaries	0.8	8.4
Cost of materials and cost of financial services	(12.5)	(11.0)
Employee benefits expenses	(26.8)	(28.7)
Other operating expenses	(22.1)	(21.7)
Share of profit/ (loss) of associates and joint ventures	125.4	190.3
EBITDA	99.1	190.5
Depreciation, amortization and impairment of non-current assets	(0.8)	(10.0)
EBIT	98.2	180.5
Financial result	197.7	111.8
Finance costs	(92.5)	(170.8)
Finance income	290.2	282.6
Profit before tax	296.0	292.3
Income taxes	0.3	(7.4)
Profit for the period	296.3	285.0
Loss attributable to non-controlling interests	(2.4)	(4.3)
Profit attributable to equity holders of the parent	298.7	289.3
Earnings per share (in EUR)	1.88	1.92

Source: Unaudited interim consolidated financial statements.

9M 2019 Results Rocket Internet SE – Consolidated IFRS Balance Sheet

Assets EURm	Dec 31 2018	Sep 30 2019
Non-current assets		
Right-of-use assets	0.0	46.4
Investment properties	0.0	9.0
Property, plant and equipment	2.7	3.6
Intangible assets	7.7	1.7
Investments in associates and joint ventures	820.1	354.3
Non-current financial assets	770.6	762.3
Other non-current non-financial assets	1.6	1.5
Total non-current assets	1,602.8	1,178.8
Current assets		
Inventories	0.1	0.0
Trade receivables	3.7	4.3
Other current financial assets	774.4	775.5
Other current non-financial assets	3.2	3.3
Income tax asset	8.1	7.5
Cash and cash equivalents	1,720.0	2,501.2
Total current assets	2,509.4	3,291.8
Total assets	4,112.1	4,470.7

Equity and Liabilities	Dec 31	Sep 30
EURm	2018	2019
Equity		
Subscribed capital	152.5	152.5
Treasury shares	(81.9)	(81.9)
Capital reserves	2,850.0	2,850.5
Retained earnings	1,076.8	1,371.5
Other components of equity	(12.3)	8.8
Equity attributable to equity holders of the parent	3,985.1	4,301.4
Non-controlling interests	14.6	11.5
Total equity	3,999.7	4,312.8
Non-current liabilities		
Lease liabilities	0.0	52.9
Non-current financial liabilities	77.5	60.7
Other non-current non-financial liabilities	10.2	0.5
Deferred tax liabilities	0.3	3.2
Total non-current liabilities	88.1	117.2
Current liabilities		
Lease liabilities	0.0	4.8
Trade payables	8.0	9.8
Other current financial liabilities	4.8	8.5
Other current non-financial liabilities	9.1	10.2
Income tax liabilities	2.4	7.4
Total current liabilities	24.4	40.6
Total liabilities	112.5	157.8
Total equity and liabilities	4,112.1	4,470.7

Source: Unaudited interim consolidated financial statements.

Strong Cash Reserves

as of Nov 8, 2019 Net Cash⁽¹⁾ Public Stock⁽²⁾ Loans Granted(3) **EUR 2.6b EUR 0.6b EUR 0.3b**

Financial Strength at Rocket Internet SE

Source: Unaudited management information.

⁽¹⁾ Net cash represents gross cash minus commitments made.

⁽²⁾ Value of holdings in public stocks attributable to Rocket Internet directly and indirectly through entities over which Rocket Internet has no control, where applicable, using closing share prices as of Nov 8, 2019, including e.g. Global Fashion Group, Jumia and home24, as well as c. EUR 0.5b in other publicly listed technology shares and all other participations in publicly listed companies, e.g. Westwing, United Internet and Tele Columbus.

⁽³⁾ Value of loans granted by Rocket Internet (economically attributable) to companies, as of Nov 8, 2019.

Financial Calendar

Date	Event
April 2, 2020	FY 2019 Results for Rocket Internet & Selected Companies
May 15, 2020	Rocket Internet SE Annual General Meeting (FY 2019)
May 28, 2020	Q1 2020 Results for Rocket Internet & Selected Companies
September 24, 2020	H1 2020 Results for Rocket Internet & Selected Companies and Capital Markets Day (London)
November 24, 2020	9M 2020 Results for Rocket Internet & Selected Companies

Agenda

Topic

9M 2019 Results for Selected Companies

9M 2019 Results for Rocket Internet SE

Summary Remarks