



THE TECHNOLOGY GROUP FOR SECURITY AND MOBILITY

Conference Call Q1 2015

Düsseldorf | May 7, 2015

Rheinmetall Group



Highlights Q1 2015

Order backlog at record level, improved cash flow and outlook confirmed







Key figures Q1 2015

in EUR million	Q1 2014	Q1 2015	Δ Q1 2015 ,	⁄ Q1 2014
Sales	1,031	1,173	+ 142	+ 14%
Operational earnings	0	22	+ 22	
Special items: one-offs, restructuring costs	- 1	0	+ 1	+ 100%
EBIT (reported)	- 1	22	+ 23	
EBIT margin in %	- 0.1	1.9	+ 2.0pp	
EBT	- 17	6	+ 23	+ 135%
Group net income	- 13	5	+ 18	+ 139%
Earnings per share in EUR	- 0.19	0.20	+ 0.39	+ 205%
Employees (March 31)	20,374	20,442	+ 68	+ 0%





Cash flow statement

in EUR million	Q1 2014	Q2 2014	Q3 2014	Q4 2014	Q1 2015	∆ Q1 2015/2014
Group net income	- 13	7	- 14	41	5	+ 18
Amortization / depreciation	48	52	49	59	49	+ 1
Change in pension accruals	- 2	0	1	- 2	0	+ 2
Cash flow	33	59	36	98	54	+ 21
Changes in working capital and other items	- 436	- 95	70	337	- 202	+ 234
Net cash used in operating activities	- 403	- 36	106	435	- 148	+ 255
Cash outflow for additions to tangible and intangible assets	- 65	- 47	- 52	- 120	- 56	+98
Free cash flow from operations	- 468	- 83	54	315	- 204	+ 264



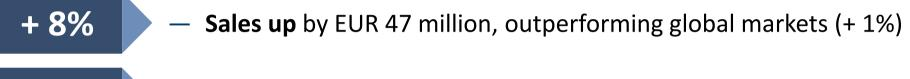






Highlights Q1 2015

Solid sales growth, enhanced profitability and new global alliance



- + 20% Operational earnings increased to EUR 55 million
- + 0.8pp EBIT margin at 8.3%
- +46% Sales growth of Chinese entities substantially above market level

NEW — Global alliance with Riken Corporation (Japan)

Global alliance with Riken Strengthening the competitive position in the pistons business

- Global strategic alliance for sales, engineering and the development of piston modules
- Target: Strengthening competitiveness and safeguarding present leading position in important markets, e.g. China
- Existing partnership with Riken at Shriram in India
- Formation of piston ring JV in China, intended for H2 2015 and based on the existing Riken facility in Wuhan, will substantiate cooperation

Piston module



- Tokyo stock-listed
- Sales 2014: ~ EUR 700 million
- Leading technologies for light and commercial vehicles and for industrial applications
- Piston rings, valve train components

Rings



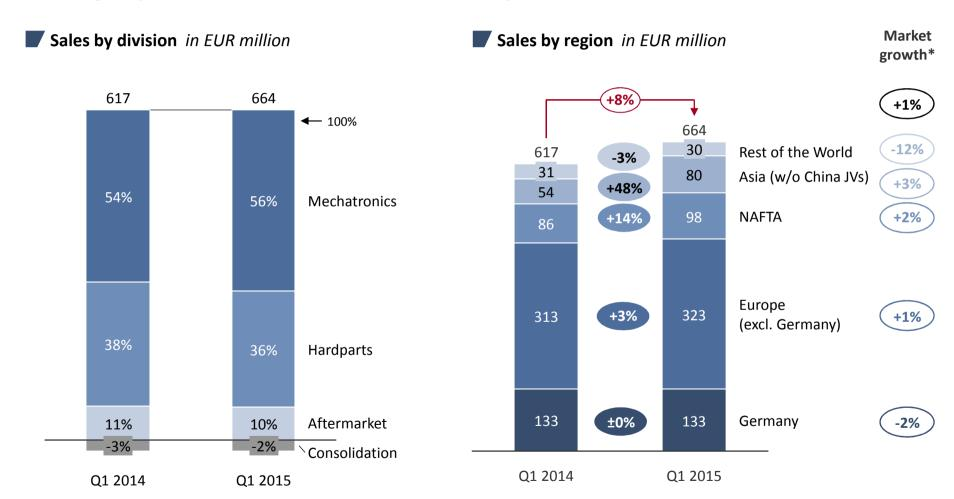


Key figures Q1 2015

in EUR million	Q1 2014	Q1 2015	Δ Q1 2015 ,	⁄ Q1 2014
Order intake	633	689	+ 56	+ 9%
Order backlog (March 31)	410	441	+ 31	+ 8%
Sales	617	664	+ 47	+ 8%
Operational earnings	46	55	+ 9	+ 20%
Special items: one-offs, restructuring costs	0	0	± 0	± 0%
EBIT (reported)	46	55	+ 9	+ 20%
EBIT margin in %	7.5	8.3	+ 0.8pp	
Free cash flow from operations	-76	-26	+50	
Employees (March 31)	10,990	10,932	- 58	- 1%



Growth story of Mechatronics continues Strong top line increase outside of Europe



^{*} Q1 2015 vs. Q1 2014, source: IHS Automotive (April 2015)

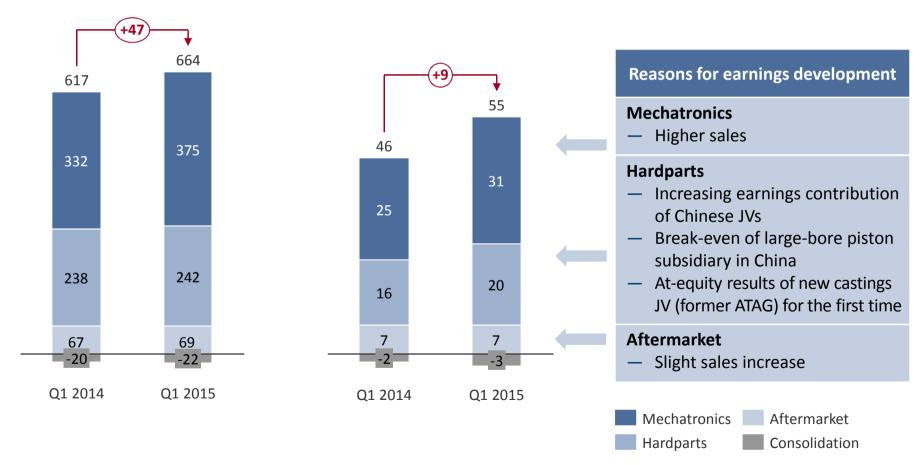




Sales growth outperforming global markets **EBIT margin at 8.3%**

Sales Automotive in EUR million

Operational earnings Automotive in EUR million



Figures 2014 adjusted for retrospective application of IFRS 5 "Discontinued Operations"



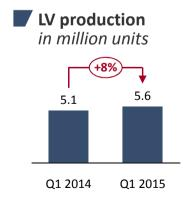
China: LV production continues to grow on high level **Excellent performance of Chinese entities**

LATEST DEVELOPMENT

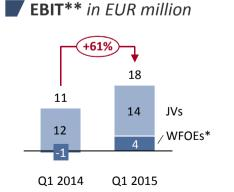
- New production site for pistons planned
 - Covering strong demand of Chinese OEMs
 - Start of production scheduled for early 2016
- Break-even of WFOEs* with solid earnings contribution
- JVs continuing on growth track

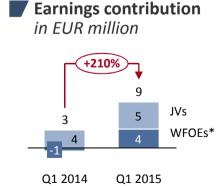


Q1 FIGURES









^{*} WFOE = Wholly Foreign-Owned Enterprise

 $^{^{**}}$ Including 100% figures of the 50/50 joint ventures, consolidated at equity

^{***} FX-adjusted + 23%



Rheinmetall Defence

Highlights Q1 2015

Book-to-bill ratio above 1, top line growth and improved earnings



- + 7% Order backlog increased to more than EUR 6.6 billion
- + 23% Sales up by EUR 95 million
- + 33%

 Operational earnings improved by EUR 14 million, but still loss reported





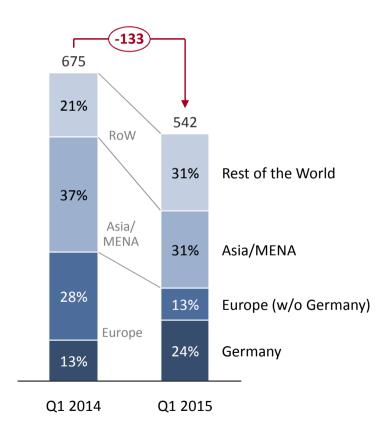
Key figures Q1 2015

in EUR million	Q1 2014	Q1 2015	Δ Q1 2015 /	/ Q1 2014
Order intake	675	542	- 133	- 20%
Order backlog (March 31)	6,224	6,629	+ 405	+ 7%
Sales	414	509	+ 95	+ 23%
Operational earnings	- 42	- 28	+ 14	+ 33%
Special items: one-offs, restructuring costs	- 1	0	+ 1	+ 100%
EBIT (reported)	- 43	- 28	+ 15	+ 35%
EBIT margin in %	- 10.4	- 5.5	+ 4.9pp	
Free cash flow from operations	- 368	- 168	+ 200	
Employees (March 31)	9,242	9,359	+ 117	+ 1%

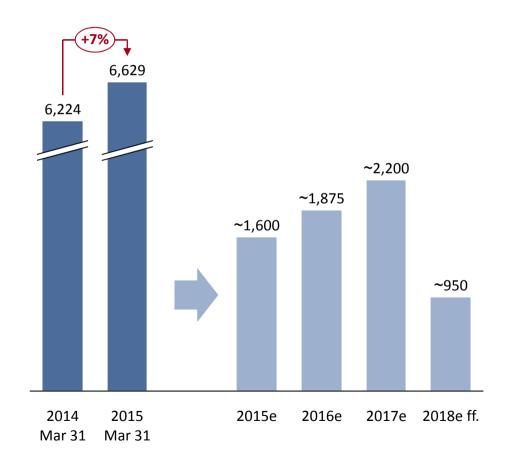


Increasing share of non-European order intake High order book coverage of mid-term future sales

■ Order intake by region in EUR million



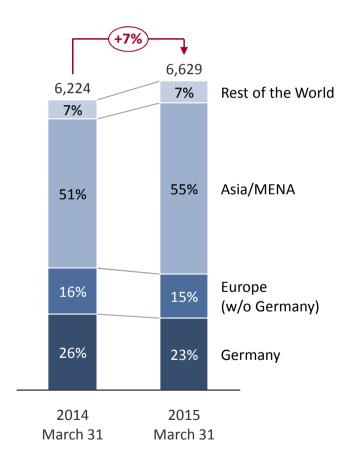
Order backlog turning into sales in EUR million



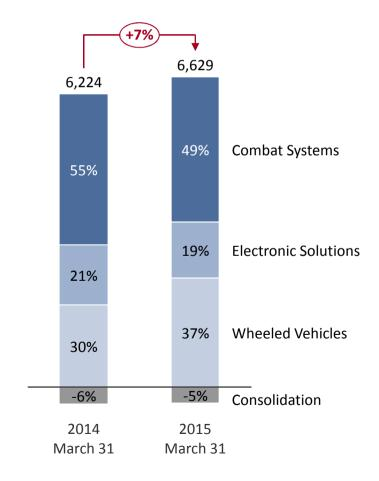


Splitting the order backlog by region and division Large share of growth region Asia/MENA, increase in Wheeled Vehicles

■ Order backlog by region in EUR million



Order backlog by divisions in EUR million



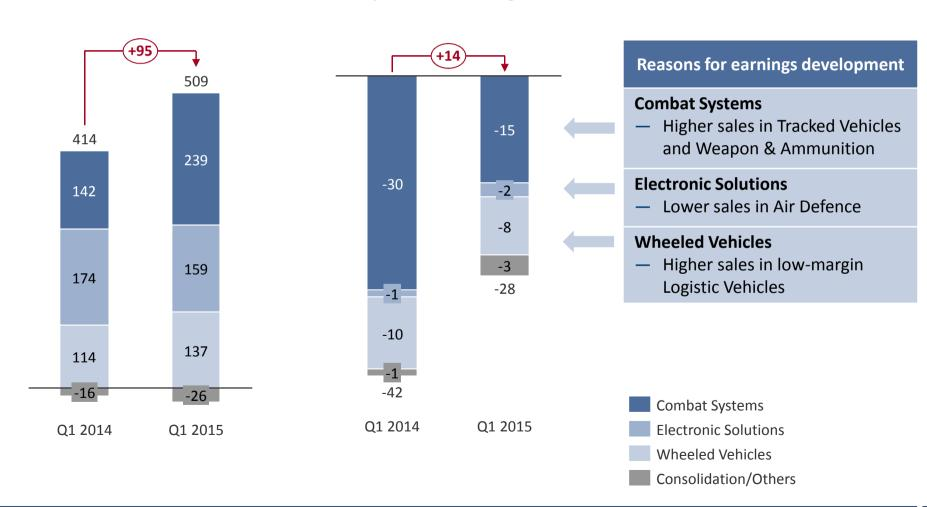
Rheinmetall Defence



Sales increase in Combat Systems and Wheeled Vehicles Earnings improvement due to operational leverage, but still loss reported



Operational earnings Defence in EUR million











Market environment

LV production keeps on growing, Defence globally stable

AUTOMOTIVE		DEFENCE					
Global	Europe	NAFTA	China	Global	Europe (excl. Russia)	USA	MENA/Asia (incl. China)
+2.0%	-0.6%	+2.4%	+7.4%	+0.2%	+0.8%	-5.2%	+4.5%

- Global LV production expected to grow by 2% in 2015
- Mixed picture in Europe:
 - Germany stable
 - Slight reduction in France and UK
 - Growth in Spain and Italy
 - Decline in Eastern Europe
- NAFTA: Solid growth driven by USA and Mexico
- China: Growth slowing down, but still far above average

- Europe: Conflict-induced security policy triggers increase of budgets, particularly in Eastern Europe and Scandinavia
- NATO installs "Very High Readiness Joint Task Force" with Germany providing up to 2,700 soldiers
- Budgets 2016-2019 enlarged by Germany
 (+ EUR 8 billion) and France (+ EUR 3.8 billion)
- Strong growth in MENA and Asia/Pacific,
 whereas continuing budget reduction in the US

Figures 2015e vs. 2014

Source: IHS Automotive (April 2015), IHS Jane's (April 2015)



Outlook for FY 2015 confirmed

Outlook 2015				
	Sal	es in EUR billion	Operatio	nal margin in %
	2014	2015 e	2014	2015 e
Group	4.7	4.8 - 5.0	3.4	approx. 5
Defence	2.2	2.3 - 2.4	- 0.4	3
Automotive	2.4	2.5 - 2.6	7.5	8

Assumptions

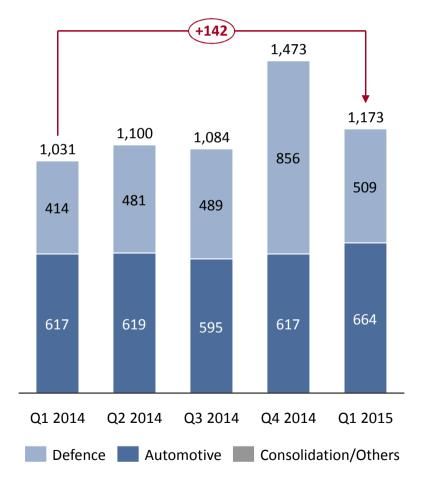
- Key large-scale projects in Defence to be realized as scheduled, no significant one-offs
- Global automotive industry growing as forecast



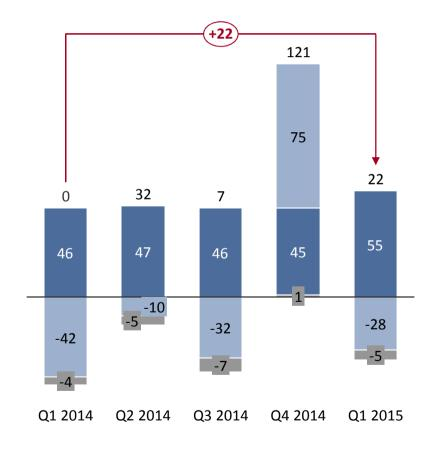


Quarterly development

Sales in EUR million

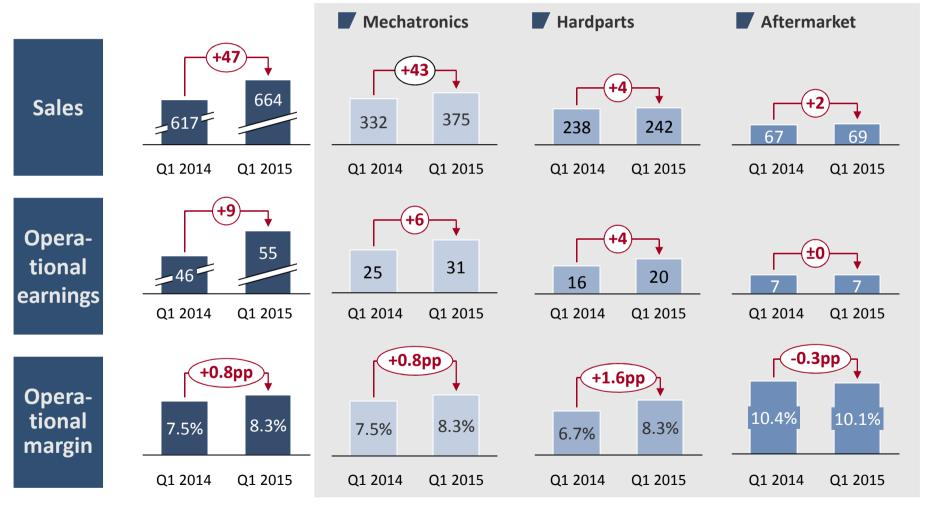


Operational earnings in EUR million



Figures 2014 adjusted for retrospective application of IFRS 5 "Discontinued Operations"

Key figures Automotive by division



Figures 2014 adjusted for retrospective application of IFRS 5 "Discontinued Operations"

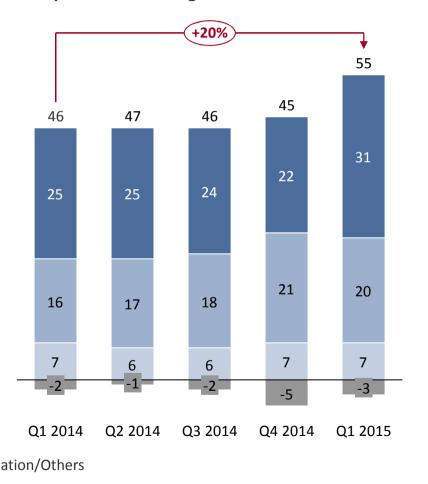
Figures before intrasegmental consolidation

Quarterly development





Operational earnings Automotive in EUR million



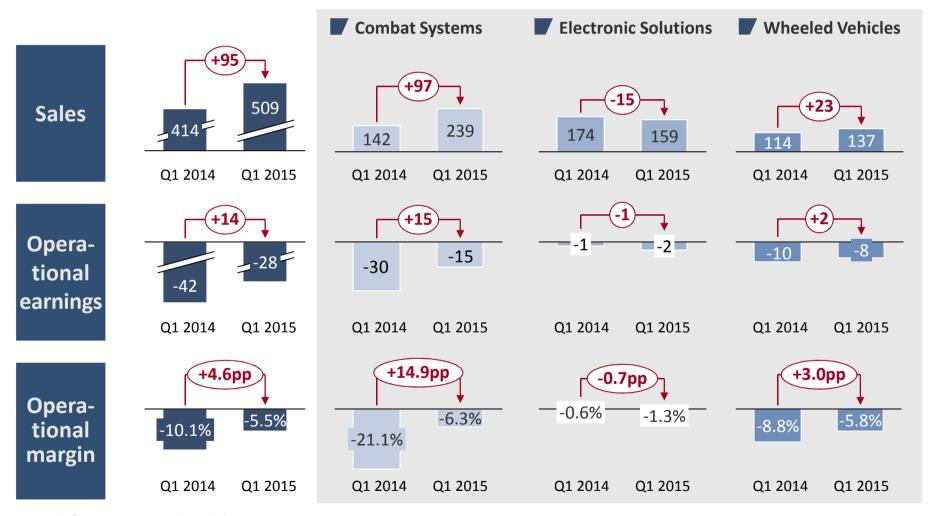
Figures 2014 adjusted for retrospective application of IFRS 5 "Discontinued Operations"



Cash flow statement

in EUR million	Q1 2014	Q2 2014	Q3 2014	Q4 2014	Q1 2015	∆ Q1 2015/2014
Net income	33	33	37	29	40	+ 7
Amortization / depreciation	28	31	27	36	28	± 0
Change in pension accruals	0	1	0	- 1	0	± 0
Cash flow	61	65	64	64	68	+ 7
Changes in working capital and other items	- 84	- 18	0	78	- 60	+ 24
Net cash used in operating activities	- 23	47	64	142	8	+ 31
Cash outflow for additions to tangible and intangible assets	- 53	- 26	- 29	- 88	- 34	+ 19
Free cash flow from operations	- 76	21	35	54	- 26	+ 50

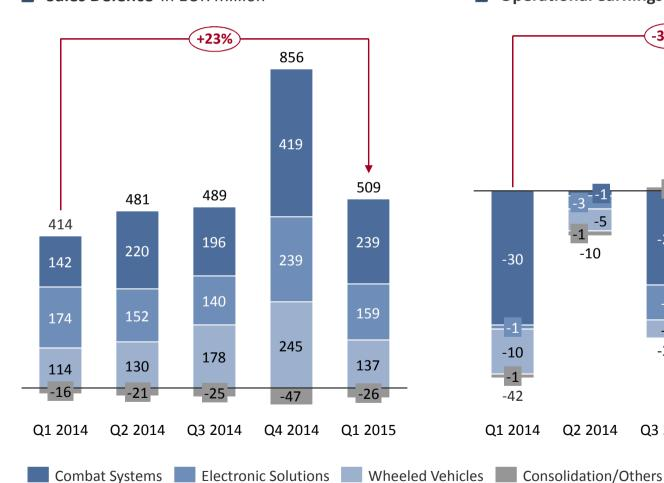
Key figures Defence by division



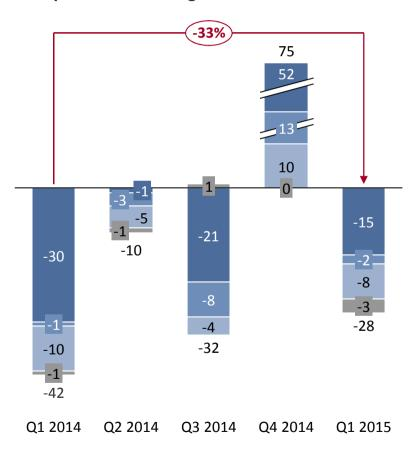
Figures before intrasegmental consolidation

Quarterly development

Sales Defence in EUR million



Operational earnings Defence in EUR million



Cash flow statement

in EUR million	Q1 2014	Q2 2014	Q3 2014	Q4 2014	Q1 2015	∆ Q1 2015/2014
Net income	- 39	- 14	- 39	20	- 30	+ 9
Amortization / depreciation	20	21	21	23	21	+ 1
Change in pension accruals	1	- 1	2	- 2	0	- 1
Cash flow	- 18	6	- 16	41	- 9	+ 9
Changes in working capital and other items	- 338	- 85	83	271	- 142	+ 196
Net cash used in operating activities	- 356	- 79	67	312	- 151	+ 205
Cash outflow for additions to tangible and intangible assets	- 11	- 15	- 22	- 28	- 17	- 6
Free cash flow from operations	- 367	- 94	45	284	- 168	+ 199





Disclaimer

This presentation contains "forward-looking statements" within the meaning of the US Private Securities Litigation Reform Act of 1995 with respect to Rheinmetall's financial condition, results of operations and businesses and certain of Rheinmetall's plans and objectives. These forward-looking statements reflect the current views of Rheinmetall's management with respect to future events.

In particular, such forward-looking statements include the financial guidance contained in the outlook for 2015.

Forward-looking statements are sometimes, but not always, identified by their use of a date in the future or such words as "will", "anticipates", "aims", "could", "may", "should", "expects", "believes", "intends", "plans" or "targets". By their nature, forward-looking statements are inherently predictive, speculative and involve risk and uncertainty because they relate to events and depend on circumstances that will occur in the future. There are a number of factors that could cause actual results and developments to differ materially from those expressed or implied by these forward-looking statements. In particular, such factors may have a material adverse effect on the costs and revenue development of Rheinmetall. Further, the economic downturn in Rheinmetall's markets, and changes in interest and currency exchange rates, may also have an impact on Rheinmetall's business development and the availability of financing on favorable conditions. The factors that could affect Rheinmetall's future financial results are discussed more fully in Rheinmetall's most recent annual and quarterly reports which can be found on its website at www.rheinmetall.com.

All written or oral forward-looking statements attributable to Rheinmetall or any group company of Rheinmetall or any persons acting on their behalf contained in or made in connection with this presentation are expressly qualified in their entirety by factors of the kind referred to above. No assurances can be given that the forward-looking statements in this presentation will be realized. Except as otherwise stated herein and as may be required to comply with applicable law and regulations, Rheinmetall does not intend to update these forward-looking statements and does not undertake any obligation to do so.

This presentation does not constitute an offering of securities or otherwise constitute an invitation or inducement to any person to underwrite, subscribe for or otherwise acquire or dispose of securities in Rheinmetall AG or any of its direct or indirect subsidiaries.

150507 Q1 2015