

Agenda

- 1 Current trading
- 2 Outdoor business
 - Germany
 - Digital OoH
 - Turkey, Poland and other markets
- 3 Online business
 - Buy & build strategy: current status
 - Video & premium sales business
 - Most recent acquisitions
- 4 Q4 2013 guidance statement



Ströer Group developments in Q3 2013



Operational developments

- Official launch of Ströer primetime at the dmexco
- Successful internationalization of our online strategy into our core foreign markets
- Acquisition of mbr targeting recently closed (to be first time consolidated in Q4)



Financials

- Total revenue growth of 15.6%, with 4.4% underlying organic revenue growth
- Revenue contribution of EUR 18.3m from our online segment in line with our expectations
- Total operational EBITDA increased by EUR 2.6m to EUR 20.3m
- Improved operational EBITDA margin from 13.6% to 15.2% in OOH
- Net adjusted income at EUR 3.3m (up 3.4m EUR y-o-y)



Improved OOH trading in 9M 2013

€MM	9M 2013	9M 2012	Change
Revenues	439.3	397.4	+10.5%
Organic growth (1)	4.8%	-5.1%	
Operational EBITDA	67.7	58.5	+15.8%
Net adjusted income (2)	13.1	2.8	>+100%
Investments (3)	26.6	30.1	-11.4%
Free cash flow (4)	-20.0	-7.5	<-100%
Net debt (5)	339.8	317.5	+7.0%
Leverage ratio	2.9x	3.0x	-1.7%



OOH gaining market share in Germany:

- OOH market share increased from 4.9% to 5.7%* (as per Nielsen gross spend) in the first nine months of this year
- Total advertising spend increased by 1.7%**
- LG and Napapijiri newly acquired in the recent quarter

New clients acquired in 9M 2013:



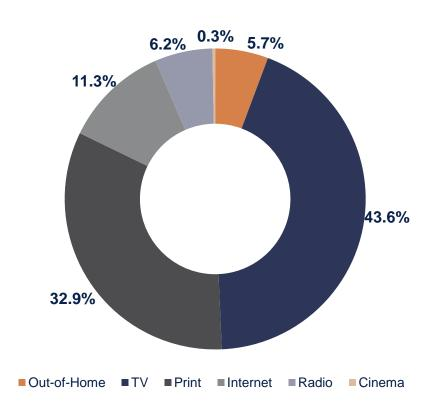








Market share of media channels at 9M 2013





Source: Nielsen gross advertsing spend figures (09/13)

^{**} Source: Invidis

Expansion of our digital portfolio offering (>9% of our 9M revenue in Germany)

Recent new installations OC Mall:

- Skyline Plaza Frankfurt
- 54 screens 120,000 visitors per week
- Centro Oberhausen
- 10 screens 422,000 visitors per week
- Currently ~1,500 OC screens in Germany

High reach attained

- Reach nationwide: ~19.2m
- 85% of people entering a shopping centre have recognised digital advertising media¹⁾

Direct access to customers on their purchasing journey







Ströer Digital OOH Germany

848 customer bookings in 2013

400 new customers in 2013 ~ € 8,400k revenue

On average 27% of the monthly order book is generated in the month running

Lead time (offer to contract) 10 days



OoH in Turkey & Other - Increasing topline performance & improved operational EBITDA

REVENUES SEGMENT TURKEY

€ MM



- Continuously strong sales momentum on regional and national levels
- Expansion of last years Istanbul capacity spilling over to revenue performance
- Positive market sentiment on new product offerings boost demand in Istanbul

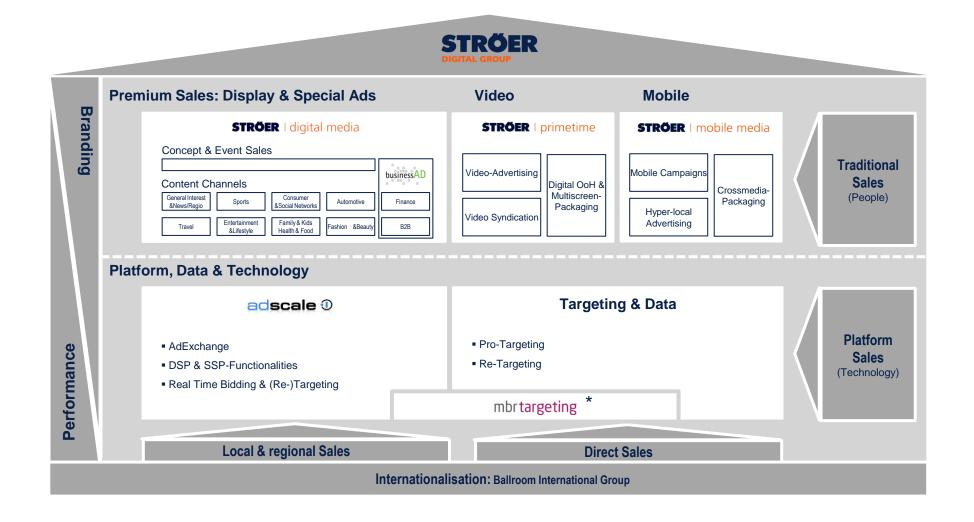
OPERATIONAL EBITDA SEGMENT OTHER € MM



- BlowUP with strong topline performance boosting operational EBITDA
- Ströer Poland suffering from continuously soft market dynamics
- Rigorous cost saving measures resulting in improved operational EBITDA in Poland

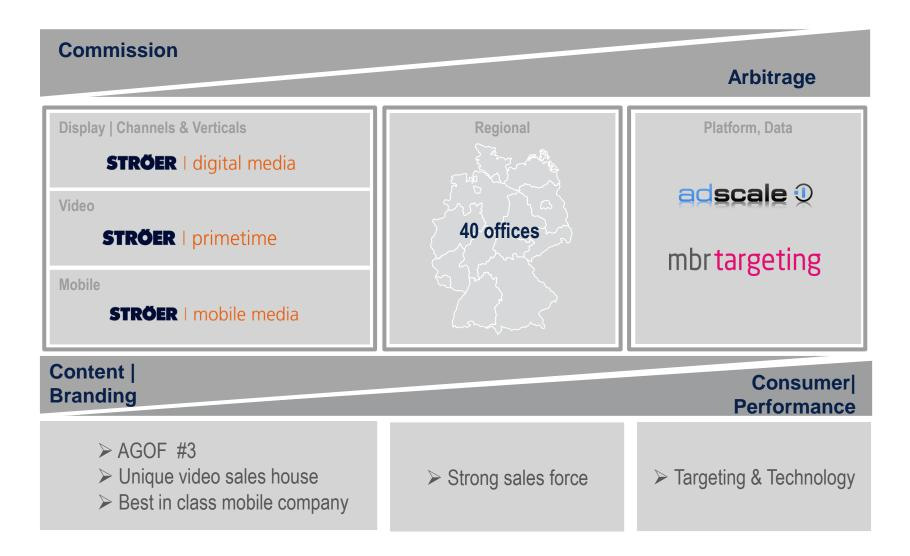


Current status



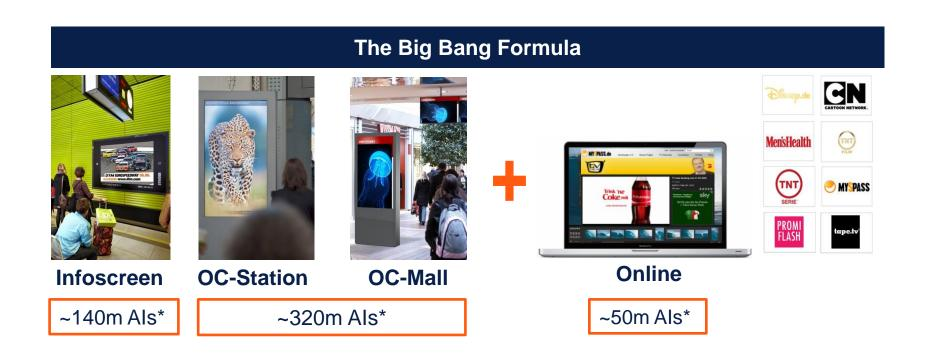


Arbitrage and commission revenue model in place





Leveraging our multi-screen capacity Recent launch of Ströer primetime

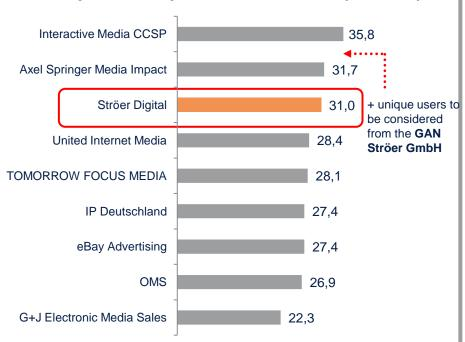


500 Mio. Video Als*/per week



Strong inventory of around 300 websites in Germany

Unique users* per month October (AGOF)**



- ~29 m unique users
- ~53% reach
- ~1.5 bn page impressions
- Latest new websites juraforum.de, weblogit.net, zapitano.de, touchscore.de, combined unique users of 1.5m

Publishers by segment

Business & Finance (~10 publishers)

BÖRSE

Travel (~35 publishers)

















Wetter Online





Consumer & Social Networks (~50 publishers)















Business & B2B (~20 publisher)

impulse


Deutsches Ärzteblatt



















weltfussball,de



Fashion&Beauty (included in consumer)









Automotive (~30 publishers)













^{*} Individuals who have visited a Web site (or network) •** Source: AGOF internet facts 10-2013, The Arbeitsgemeinschaft Online Forschung, affiliation of leading online marketers in Germany

^{***} BusinessAD

Deepening our content channels Acquisition of Game Ad Net

Games & Portals







- ~5 EURm revenue in 2013
- Fastest growing market segment**
- ~25 million people engage in online/mobile Gaming in Germany***

Brands / Advertisers





Access to

Publishers



Gaming







To be consolidated as GAN Ströer GmbH in Q1 2014

Source: Nielsen Net Res, DFC Intelligence, 2011, PwC, Digi-Capital

^{***} Source: Company estimates

Offering full-service gaming solutions

Technology

✓ In-Game Sponsoring **In-Game Ads** ✓ In-Game Event ✓ IAB Standards I. Advertising **Display Ads** ✓ Rich Media **Solutions** ✓ Performance ✓ In-Game Video Video Ads ✓ Standard Video-Ads **Full-Service** ✓ Ad Monetization II. Monetization Solutions for ✓ Specialized Sales House **Solutions Publishers** ✓ Ad Unit Innovations ✓ Ad Serving Infrastructure **Development of** III. Technology ✓ Dedicated Video Ad **Proprietary**

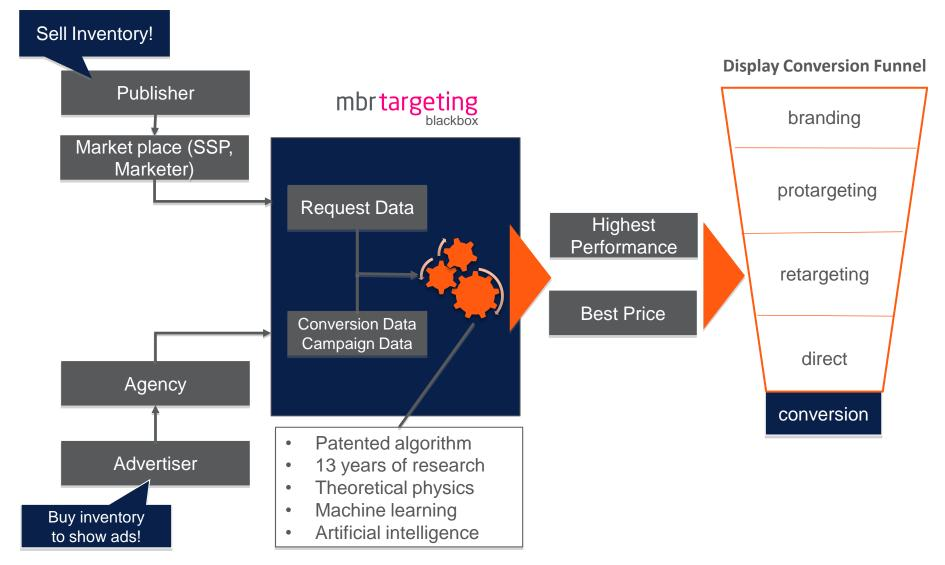
Serving Technology

✓ Affiliate Platform



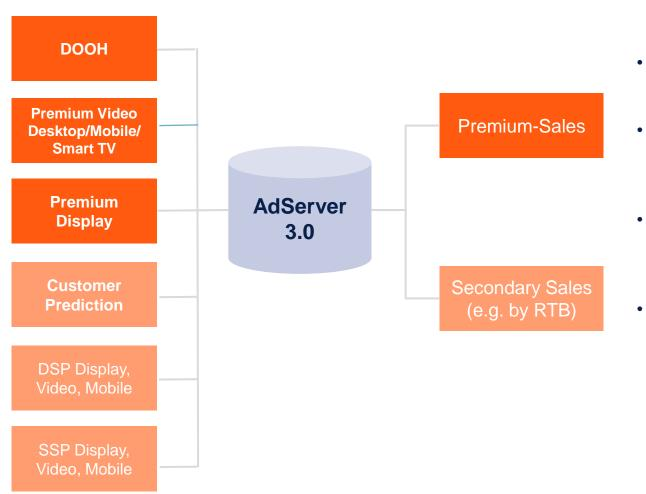
Solutions

Acquiring proprietary technology - mbr targeting





Our target 3.0 - Synchronisation of our technology on to a modular platform



- Connection of each individual system and interface
- Planning and extension of group-wide campaigns from one central platform
- Group wide aggregation of data and optimisation of campaigns
- Implementation of group-wide research studies



Internationalising our business model - acquisition of Ballroom International

- No 1 independant sales house in Poland and Turkey
- EUR 25m* of revenue (~80% of total revenue) generated in Turkey and Poland
- Proprietary technology
- Significant know-how and product technology

	Display sales (~70% of sales)	Performance marketing/ Search engine marketing (~ 20% of sales)	Video advertising and Other (~10% of sales)
	PL LINKZ © EVOLUTIONMEDIANET TR TR TR TR TR TR TR TR T	sem intren	℀ vidyodá
Revenue stream	CPM	CPL/CPO	CPV
Market position	#1 Turkey #1 Poland	#1 Turkey #2 Poland	#1 Turkey
Target group	Agencies	Direct clients	TV Advertisers/ Agencies



For the fourth quarter of this year, we expect revenues in the Out-of-Home segment to be flattish due to the comparably strong fourth quarter the year before, while we expect increasing revenue contributions from the Online segment.

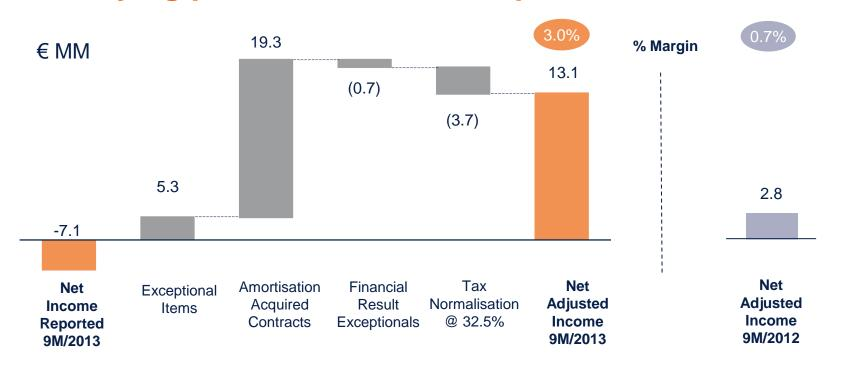


Solid revenue performance and improved operational EBITDA

(€ MM)	9M 2013	9M 2012	Change (%)
Revenues	439.3	397.4	+11
Direct costs	-265.3	-240.9	-10
SG&A	-110.2	-101.4	-9
Other operating result	3.9	3.3	+17
Operational EBITDA	67.7	58.5	+16
Margin %	15.4	14.7	
Depreciation	-28.8	-27.5	-5
Amortisation	-23.0	-22.4	-3
Exceptional items	-5.3	-3.2	-63
EBIT	10.6	5.4	+97
Net financial result	-15.1	-26.0	+42
Income taxes	-2.6	3.3	n.d.
Net income	-7.1	-17.4	+59
Net adjusted income	13.1	2.8	>+100
Margin %	3.0	0.7	



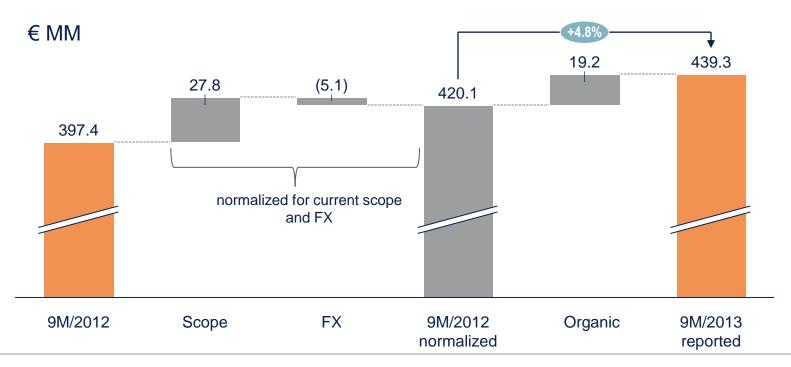
Group net adjusted income increased due to better underlying profits and further improved financial result



- Key adjustment representing amortization of acquired concessions (PPA effect)
- Exceptional items include one-off costs for online acquisitions and efficiency measures
- Adjustment of financial result mainly due termination of interest hedges and net revaluation effects from FX movements in 9M/2013



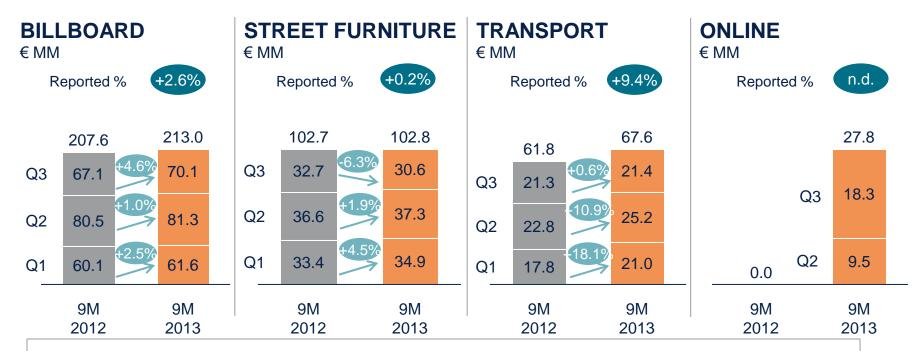
Group organic revenue up by 4.8%



- Positive out of home revenue development in Germany and Turkey
- Scope effects solely from online acquisitions
- Significant effects from devaluations of Turkish Lira in Q2 and Q3



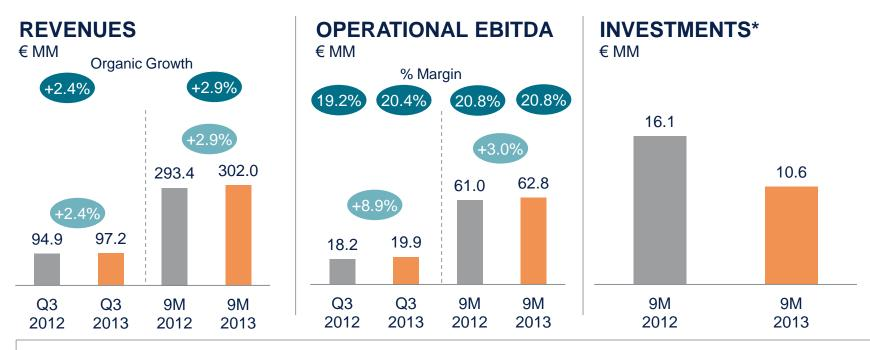
Stronger demand for Billboard and Transport products



- Billboard revenues driven by robust demand in Turkey and new Istanbul assets
- Accelerated demand for large formats and digital products
- Substantial improvement in Transport fuelled by digital assets



Ströer Germany: Revenues up in a muted market backed by demand for digital products and regional sales



- Gaining momentum in premium billboard products in Q3/2013
- Increased revenues with regional clients driven by sales initiatives
- Double-digit revenue increase of digital products in 9M/2013 leading to an increased share of digital revenues from 8% in 9M/2012 to 9% in 9M/2013



^{*} Cash paid for investments in PPE and intangible assets

Ströer Turkey: Continued growth driven by new assets and product launches in a robust market environment



- Continuously strong sales momentum on regional and national levels
- Positive market sentiment on new product offerings boost demand in Istanbul
- Moderate Capex spending after strong prior year investments in Istanbul ramp-up



^{*} Cash paid for investments in PPE and intangible assets

Ströer Online: New reporting segment enlarged by international activities in core markets



- Includes pro-rata revenue and EBITDA contributions of adscale, Ströer Digital Media,
 Ströer Mobile Media as well as Ballroom International
- New management structure defined and continuing post merger integration activities
- Revenues and EBITDA contribution in line with expectations



^{*} Cash paid for investments in PPE and intangible assets

Ströer Other*: Strong Revenue and EBITDA contribution from BlowUP



- BlowUP with strong topline performance boosting operational EBITDA
- Ströer Poland suffering from continuously soft market dynamics
- Rigorous cost saving measures resulting in improved operational EBITDA in Poland

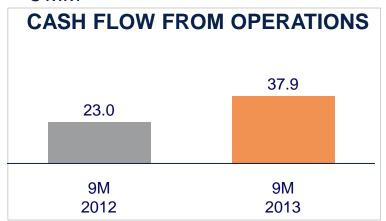


^{*} BlowUPMedia Group and Ströer Poland

^{**} Cash paid for investments in PPE and intangible assets

Group free cash flow: Strong swing in cash generation from operations

€ MM



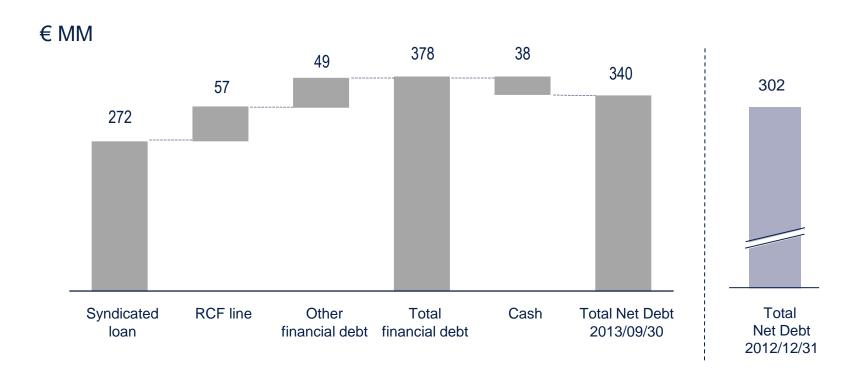




- Operational cash flow benefitting from better trading and working capital improvements
- Prior year included higher investments due to Istanbul ramp-up
- Investing cash flow includes acquisition of adscale, radcarpet and Ballroom



Increase of net debt in 9M 2013 mainly due to Online acquisitions

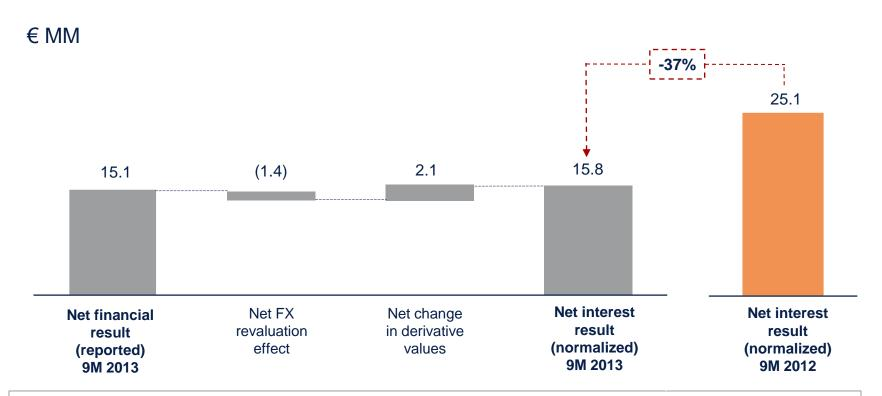


Increase of net debt due to Online acquisitions in 9M 2013

 This increase is due to cash settlements of purchase prices and future earn-out agreements



Underlying net interest charge further improved in 2013



- Lower debt service following optimized loan structure as part of refinancing in 07/2012
- Further savings from termination of interest hedges that became due in October 2012 and April 2013



Disclaimer

This presentation contains "forward looking statements" regarding Ströer Media AG ("Ströer") or Ströer Group, including opinions, estimates and projections regarding Ströer 's or Ströer Group's financial position, business strategy, plans and objectives of management and future operations. Such forward looking statements involve known and unknown risks, uncertainties and other important factors that could cause the actual results, performance or achievements of Ströer or Ströer Group to be materially different from future results, performance or achievements expressed or implied by such forward looking statements. These forward looking statements speak only as of the date of this presentation and are based on numerous assumptions which may or may not prove to be correct. No representation or warranty, express or implied, is made by Ströer with respect to the fairness, completeness, correctness, reasonableness or accuracy of any information and opinions contained herein. The information in this presentation is subject to change without notice, it may be incomplete or condensed, and it may not contain all material information concerning Ströer or Ströer Group. Ströer undertakes no obligation to publicly update or revise any forward looking statements or other information stated herein, whether as a result of new information, future events or otherwise.





Contact

Ströer Media AG Ströer Allee 1 50999 Köln

Dafne Sanac

Manager Investor Relations Tel. 0049 2236 / 96 45 - 356 Fax 0049 2236 / 96 45 - 6356

dsanac@stroeer.de

www.stroeer.de

