Allane SE Q2 2021 Update

allane mobility group











Disclaimer

This presentation contains certain forward-looking statements relating to the business, financial performance and results of the Allane SE (together with its subsidiaries, the "Company") and/or the industry in which the Company operates. Forward-looking statements, regardless if made orally or in writing, concern future circumstances and results and other statements that are not historical facts, sometimes identified by the words "believes," "expects," "predicts," "intends," "projects," "plans," "estimates," "aims," "foresees," "anticipates," "targets," and similar expressions. Forward-looking statements, including assumptions, opinions and views of the Company or cited from third party sources, are solely opinions and forecasts which are uncertain and subject to risks. Actual events may differ significantly from any anticipated development due to a number of factors, including without limitation, changes in general economic conditions, in particular economic conditions in the Company's target markets, changes affecting interest rate levels, changes in competition levels, changes in laws and regulations, environmental damages, the potential impact of legal proceedings and actions and the Group's ability to achieve operational synergies from past or future acquisitions. The Company does not guarantee that the assumptions underlying forward-looking statements, regardless if made orally or in writing, are free from errors nor does it accept any responsibility for the future accuracy of opinions or any obligation to update the statements in this presentation to reflect subsequent events. Forward-looking statements are made only as of the date hereof. Neither the delivery of this presentation nor any further discussions of the Company with any of the recipients thereof shall, under any circumstances, create any implication that there has been no change in the affairs of the Company since such date. Consequently, the Company does not undertake any obligation to review, update or confirm investors' expectations or estimates or to release publicly any revisions to any forwardlooking statements to reflect events that occur or circumstances that arise in relation to the content of the presentation.

Furthermore, a totally different performance can ensue from an unexpected slump in demand or economic stagnation in our key market Germany and/or in other Western European markets. The actual development can differ materially from the forecasts made in this presentation, in case one of the aforementioned risks or other risks not mentioned here should materialize and/or the assumption on which we have based our forecasts and prospects turn out to be wrong.

This presentation contains summary information only and does not purport to be comprehensive and is not intended to be (and should not be used as) the basis of any analysis or other evaluation. In addition, the information in this presentation is subject to change. No representation or warranty (express or implied) is made as to, and no reliance should be placed on, any information, including projections, estimates, targets and opinions, contained herein, and no liability whatsoever is accepted as to any errors, omissions or misstatements contained herein.

Due to rounding, individual figures in this presentation may not always add up to the total figure.


The presentation is furnished to you solely for your information and may not be reproduced or redistributed, in whole or in part, to any other person.

By accepting this presentation, you acknowledge the foregoing.



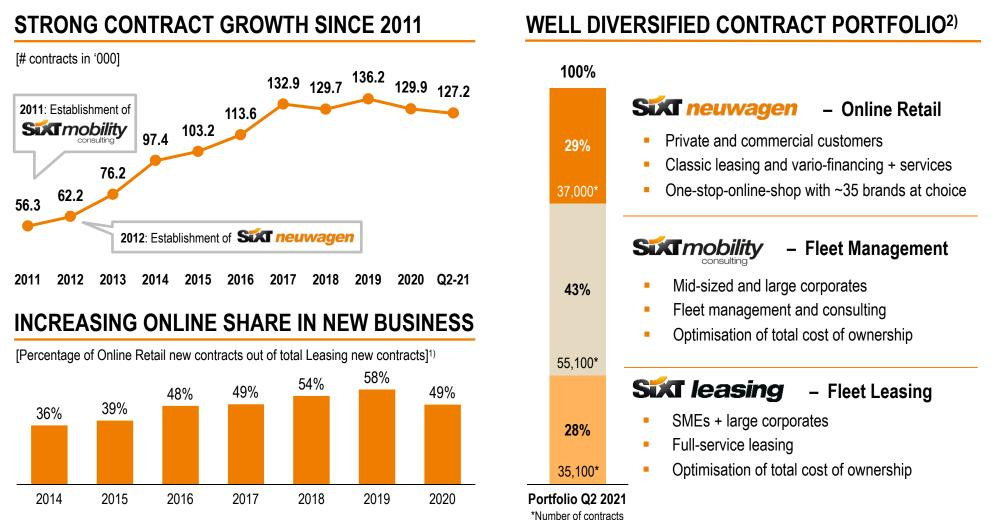






Age	nda	
Α	KPIs AND HIGHLIGHTS Q2 2021	03
B	FINANCIALS H1 2021	06
С	OUTLOOK	11
D	APPENDIX	14

Allane Mobility Group's contract portfolio as of Q2 2021 with 127,200 contracts 2.1% below end of 2020 especially due to Covid-19 effects



1) Excluding 1&1/Peugeot campaign in 2017

2) Due to rounding it is possible that selected figures do not add up to the overall amount recorded

allane mobility group

Six leasing



SixT neuwagen



🖊 autohaus24


Business development H1 2021 in line with expectations – Contract portfolio, operating revenue and EBT below previous year

	Q2 2021	Q4 2020	Change vs. Q4 2020
Group contract portfolio ¹⁾	127,200	129,900	-2.1%
 Online Retail 	37,000	38,600	-4.3%
 Fleet Management 	55,100	53,500	3.1%
 Fleet Leasing 	35,100	37,800	-7.1%
Financials	H1 2021	H1 2020	Change vs. H1 2020
Operating revenue	EUR 194.2 m	EUR 214.1 m	-9.3%
EBITDA	EUR 95.7 m	EUR 106.7 m	-10.3%
EBT	EUR 2.6 m	EUR 2.9 m	-8.3%
Operating return on revenue	1.4%	1.3%	-0.1pp
Equity ratio	17.1%	16.4%	0.7рр

1) Due to rounding it is possible that selected figures do not add up to the overall amount recorded

Six leasing

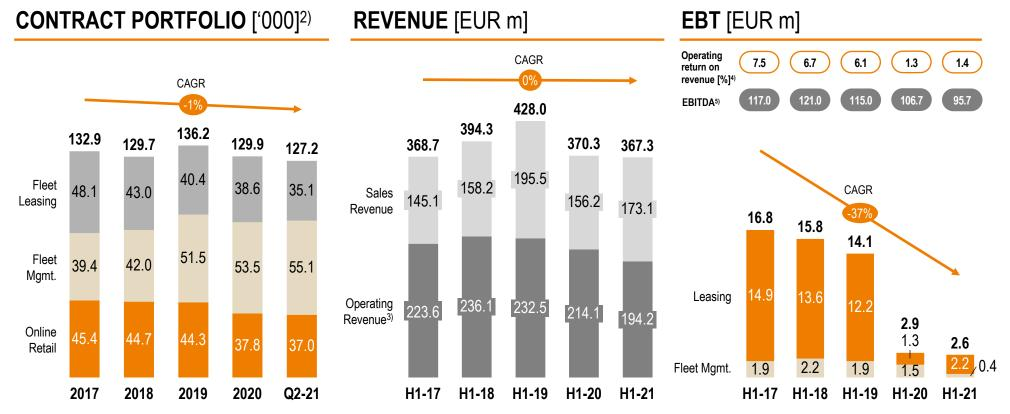




Agenda					
Α	KPIs AND HIGHLIGHTS Q2 2021	03			
В	FINANCIALS H1 2021	06			
С	OUTLOOK	11			
D	APPENDIX	14			

EBT H1 2021 slightly below H1 2020 besides effects from Covid-19 mainly due to transaction-related costs

Allane Mobility Group – Key performance indicators 2017 – Q2/H1 2021¹⁾



Styll neuwagen

FlottenMeister

1) Due to rounding it is possible that selected figures do not add up to the overall amount recorded

2) Including leasing contracts, fleet management contracts, service contracts and order book (contracts for which the leased vehicle has not yet been delivered to the customer)

SixTleasing

3) The sum of leasing revenue (i.e. the finance rate, being the financing portion, consisting of interest and depreciation, of the agreed lease instalment) and other revenue from leasing business of the

Stat mobility

Leasing business unit as well as fleet management revenue from the Fleet Management business unit

4) The ratio of earnings before taxes (EBT) to operating revenue

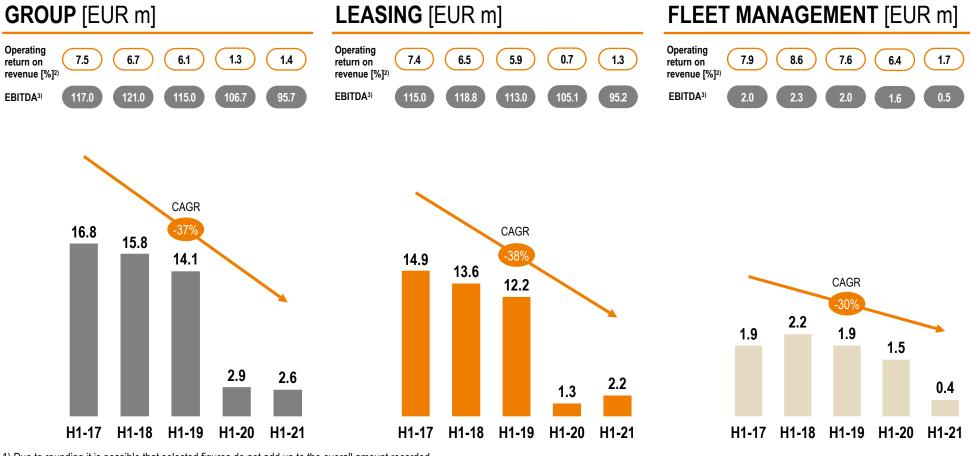
5) Earnings before interest, taxes, depreciation and amortisation

allane mobility group

🖊 autoha<u>us</u>24 ____

EBT decrease on Group level in H1 2021 compared to H1 2020 mainly due to lower EBT in Fleet Management business unit

Allane Mobility Group – Development of EBT and business units H1 2017 – H1 2021¹⁾



Style mobility

FlottenMeister

<mark>6 autohaus</mark>24

8

SixT neuwagen

1) Due to rounding it is possible that selected figures do not add up to the overall amount recorded

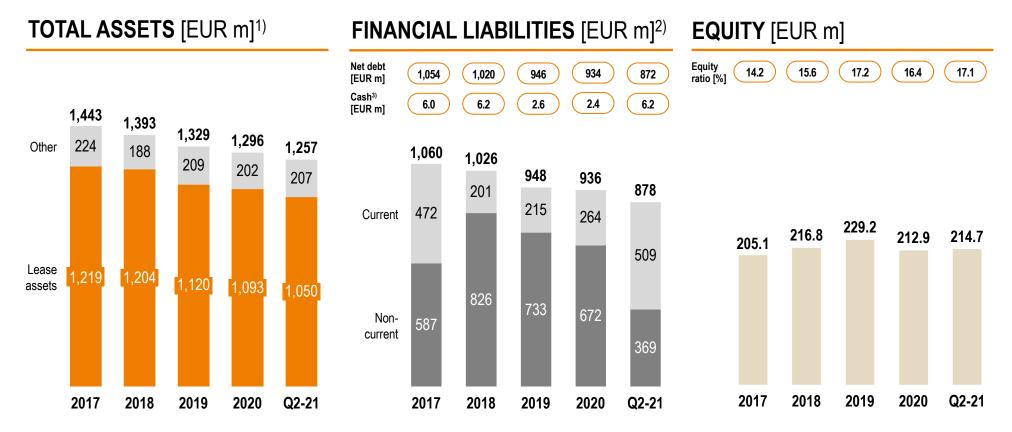
SixTleasing

2) Ratio of EBT to operating revenue

3) EBITDA = Earnings before interest, taxes, depreciation and amortisation

Lease assets of approx. EUR 1.1 bn as of Q2 2021 – Equity ratio up 0.7 ppts due to higher equity and lower total assets

Allane Mobility Group – Development of key balance sheet figures 2016 – Q2 2021



Style mobility

SixT neuwagen

FlottenMeister

💊 autohaus24

9

1) Due to rounding it is possible that selected figures do not add up to the overall amount recorded

Six leasing

2) Including liabilities to related parties until 2017

3) Bank balances / cash

Well balanced financing profile – Increased focus on intercompany funding from Santander Consumer Bank AG (SCB) and ABS

Allane Mobility Group – Maturities of financial liabilities as of 30 June 2021 [EUR m]

FINANCIAL LIABILITIES ¹⁾	2021	2022	2023	2024	2025+	Total
Asset backed securities (ABS) programme	91.9	160.1	131.3	74.6	17.2	475.1
SCB loans	30.0	50.0	20.0	30.0	-	130.0
Bank loans	-	-	-	-	-	0.0
Bonds ²⁾	-	250.0	-	-	-	250.0
Finance leases and others	4.6	2.3	2.1	1.8	11.6	22.4
Total	126.5	362.4	153.4	106.4	28.8	877.5
Bank balances						6.2
Net debt						871.3

KEY FINANCING

FlottenMeister

SXT neuwagen

EUR 500 m ABS programme

 ~ EUR 190 m bilateral credit lines from 3rd party banks

🖊 autohaus24

10

1) Nominal repayment amounts; excluding future accrued interest; due to rounding it is possible that individual figures may not exactly add up to the total amount 2) Bond 2018/22 is first bond under the debt issuance programme

Six leasing

Stor mobility

Age	enda	
Α	KPIs AND HIGHLIGHTS Q2 2021	03
В	FINANCIALS H1 2021	06
С	OUTLOOK	11
D	APPENDIX	14

Cautious forecast for 2021 confirmed, esp. taking into account the operating business development to date and the Covid-19 situation

	2021	2020
Contract portfolio		
Group	Slight increase	129,900 contracts
Financials		
Operating revenue	In the range of previous year's figure	EUR 423.3 m
EBT	Higher single-digit million euro amount	EUR 9.1 m

- Allane assumes that the market and business environment will continue to be strongly negatively impacted by the Covid-19 pandemic, but expects business development to recover in the second half of 2021
- In addition, consolidated earnings will also be burdened in the 2021 financial year by transaction-related costs in connection with the takeover of the company by HCBE

<u>Six leasing</u>







ADDRESS

Allane SE

Dr.-Carl-von-Linde-Str. 2 82049 Pullach Germany

INVESTOR RELATIONS

Allane SE Stefan Vogel T: +49 89 74444 4518 F: +49 89 74444 85169 Email: ir@sixt-leasing.com

allane mobility group

Six leasing

Six mobility







Agenda					
Α	KPIs AND HIGHLIGHTS Q2 2021	03			
В	FINANCIALS H1 2021	06			
С	OUTLOOK	11			
D	APPENDIX	14			

Allane Mobility Group: Revenue and earnings performance H1 2021¹⁾

in EUR million	H1 2021	H1 2020	Change in %
Operating revenue	194.2	214.1	-9.3
Sales revenue	173.1	156.2	10.8
Consolidated revenue	367.3	370.3	-0.8
thereof Leasing business unit	313.7	318.4	-1.5
thereof Fleet Management business unit	53.6	51.8	3.4
Fleet expenses and cost of lease assets	234.6	233.1	0.6
Personnel expenses	24.7	21.1	17.3
Net other operating income/expense	-12.2	-9.4	-30.5
EBITDA	95.7	106.7	-10.3
Depreciation and amortisation	89.6	98.3	-8.9
Net finance costs	-3.5	-5.5	36.6
EBT	2.6	2.9	-8.3
Operating return on revenue ²⁾	1.4%	1.3%	0.1 points
Income tax	0.8	1.1	-32.2
Consolidated profit	1.9	1.7	7.0
Earnings per share (in EUR)	0.09	0.08	_

Six mobility consulting

1) Due to rounding it is possible that selected figures do not add up to the overall amount recorded 2) Ratio of EBT to operating revenue

allane mobility group

Six leasing





Allane Mobility Group: Further KPIs 30 June 2021 and H1 2021¹⁾

	30 Jun 2021	31 Dec 2020	Change in %
Group contract portfolio	127,200	129,900	-2.1
thereof Online Retail	37,000	38,600	-4.3
thereof Fleet Leasing	35,100	37,800	-7.1
thereof Fleet Management	55,100	53,500	3.1
in EUR million			
Total equity and liabilities	1,256.9	1,295.6	-3.0
Lease assets	1,050.2	1,092.5	-3.9
Bank balances	6.2	2.4	162.4
Financial liabilities	878.1	935.9	-6.2
Equity	214.7	212.9	0.9
Equity ratio (%)	17.1	16.4	+0.7 points
	H1 2021	H1 2020	
Gross cash flow	77.7	97.3	-20.1
Investments in lease assets	177.3	207.5	-14.5

1) Due to rounding it is possible that selected figures do not add up to the overall amount recorded

allane mobility group

Six leasing



